

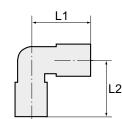
Stopper valve, push-in L-fitting

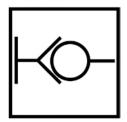
»blue series«



Art. No. 151471 Type No. 197.3812-2







Exemplary illustration

Functional principle of a coupling: The compressed air supply is completely shut off as soon as the hose is detached from the connector.

Flow is only guaranteed when the hose is firmly inserted.

Attention: Only release the hose without pressure and hold the end of the hose to the plug connection when loosing to prevent injuries from the "whip effect".

Technical data

Working pressure	0 - 10 bar			
Temperature range	0 to 60 °C			
Series	Blue series			
Material	Plastic and nickel-plated brass			
Medium	Compressed air			
Sealant	NBR			
Sleeve	Plastic blue			
Applications	Compressed air systems			
Recommended hose	PU or PA (nylon)			
Function	Self-locking			
Thread form	Parallel male thread			
Standard thread	DIN EN ISO 228-1			
Version	With o-ring (NBR)			
Design	Swivel type			
Thread	G 3/8			
For tube O.D.	12 mm			
L1	47.0 mm			
L2	30.0 mm			
a/f	20 mm			

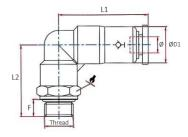
The suitability test for the use with alternative specifications is the user's responsibility.



Commercial data

Customs tariff number	39174000
Country of origin	CN
eCl@ss 5.1.4	27294201
eCl@ss 9.0	27294201
UNSPSC_Code_v190501	27131613
UNSPSC_CodeDesc_v190501	Air coupling

Dimensions



Thread	Standard thread	For tube O.D.	F	a/f	L1	L2	D1
		mm	mm	mm	mm	mm	mm
G 3/8	DIN EN ISO 228-1	12	7.5	20	47.0	30.0	20.5

Accessories

	Art. No.	Type No.
Loosening tool, quick-connect fittings, hose exterior Ø 4-14 mm	121863	LW4-14