

Characteristics

Type	CL 11	CL 12	
Port	G 1/4	G 3/8	
Pressure gauge port	G	1/4	
Type of construction	self-relieving des - Centrifugal filter Sintered filter ele	Diaphragm pressure regulator with self-relieving design Centrifugal filter Sintered filter element Proportional lubricator	
Input pressure p ₁	Max. 16 bar with p	Max. 16 bar with plastic bowl Max. 20 bar with metal bowl	
Input pressure p ₁	Min. 1.5 bar		
with fully-automatic drain	Max. 16 bar		
Control range p ₂		0.5 to 10 bar / 0.5 to 16 bar (standard) 0.1 to 3 bar / 0.2 to 6 bar on request	
Mounting position	Vertical, drain valv	e at bottom	
Mounting type	Bracket on regulat Bracket and two th		
Medium temperature Ambient temperature	-10 to 60 °C (other		
Filter rating	5 μm		
Bowl capacity	Filter: Max. 25 cm³ condensate Oil-mist lubricator: 50 cm³		
Condensate drain	Semi-automatic Fully-automatic on	Semi-automatic Fully-automatic on request	
Weight [g]	850		

Materials

Part	Material
Head piece (body)	Z 410
Spring bonnet	POM-brass
Diaphragm -	NBR-brass
Pressure spring	Galvanised steel
Valve cone →	NBR-brass
Counter-pressure spring	Stainless steel
O-ring 30 x 2	NBR
Filter element 5 µm	PE
Condensate bowl	Polycarbonate
Air deflector	POM
Baffle	PA
Oil bowl	Polycarbonate
Oil fill plug	POM-NBR
Joiner set	Z 410-steel-NBR
Sight dome	PA
Sight dome - metal	Zinc-glass-NBR

Ordering information



Port	
11	G 1/4
12	G 3/8
Options	
K-HA	Plastic bowl
M-SR	Metal bowl with sight glass
S	Bowl guard

Please use the suffix »A« to order fully-automatic drain

Order example: CL 11 K-HA

Description

- Simple block mounting with other devices
- Joiner sets (KP 11) required for block mounting
- Pressure setting can be locked by pushing the knob down
- Independent of inlet pressure
- Pressure gauge \varnothing 40 mm included
- Lockable adjusting knob (on request)
- Filter rating acc. to ISO 4003
- Bowl guard can be retrofitted without tools
- Oil can be filled under pressure

Recommended oil

Special pneumatic oil 32

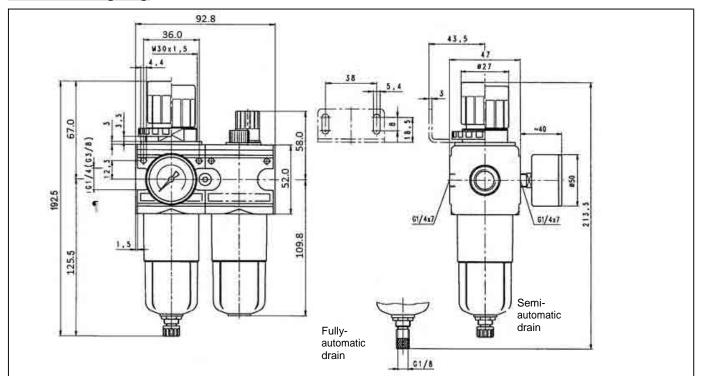
Viscosity at 40 °C: 32 cSt [mm²/s] Temperature range: -35 to +85 °C

Oil bowls made of plastic (polycarbonate) are corroded by additives, anti-freeze agents and synthetic oils. We therefore recommend using mineral oils from approx. 22 to 32 cSt or up to 68 cSt in conjunction with impact tools.

Metal bowls and metal sight domes should be used for all other oil grades.



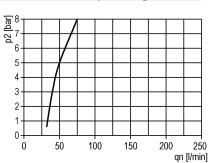
Dimensions [mm]



Flow characteristic

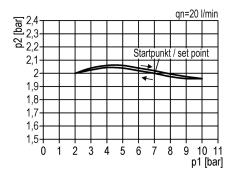
P1 = 8 bar P1 = 8 bar P1 = 8 bar P1 = 8 bar P1 = 10 ba

Lubricator operating limit



Hysteresis

Hysteresis of p_2 as a function of rising (falling) p_1 at a constant draw-off rate QN 20 l/min Basic setting (starting point): p_1 : 7.0 bar p_2 : 2.0 bar



Flow rates

Flow rates at $p_1 = 10$ bar

Output pressure $p_2 = [bar]$		6.3
Nominal flow ($\Delta p = 1 \text{ bar}$)	QN m³/h	72
[l/min	1200

Accessories

Designation	Article No.	Ident No.
Mounting bracket with nut R 11-55	MV 30	100344
Mounting bracket with two screws, cmpl.	ZW 11	100435
Joiner set	KP 11	100436
Joiner set for narrow diverter block	KP 11 Z	100437
Metal bowl with sight glass (filter)	MS 11 FS	100498
Metal bowl with sight glass and	MS 11 FS-A	100499
fully-automatic drain valve (filter)		
Metal bowl with sight glass (lubricator)	MS 11 NS	100547
Polycarbonate bowl with	KS 11 F-HA	100500
semi-automatic drain valve (filter)		
Polycarbonate bowl with	KS 11 F-A	100361
fully-automatic drain valve (filter)		
Polycarbonate bowl (lubricator)	KS 11 N	100385
Automatic drain valve	655.6.900	100362
Bowl guard	SK 11	100501

Main spare parts

Part	Article No.	Ident No.
→Set of wearing parts Sight dome (metal) Sight dome (polycarb.) Filter element 5 µm	22.1811.4 1233.7.909 1233.7.990 611.6.905	100438 100393 100392 100134
Pr. gauge Ø 40 mm, G 1/4 0 to 10 bar 0 to 16 bar	110.03-KD 110.04-KD	116896 116901

RIEGLER & Co. KG, Sales Engineering Schützenstraße 27 | 72574 Bad Urach Tel. +49 7125 9497-642 technik@riegler.de edition 01/2025

Page 2 of 3



Compressed air conditioning

Article No.	Ident No.	
CL 11 K-HA	100566	
CL 12 K-HA	100567	
CL 11 S	100571	
CL 12 S	100572	
CL 11 M-SR	100576	
CL 12 M-SR	100577	